



Operation indicators of ULTRA-QUICK fuse links

The operation-sensing device is a fine wire which is connected in parallel with the fuse melting element. This wire is used to hold in a flag (made of thin metal band) usually placed on the upper cover. When the wire breaks because of fuse operate, the flag is pushed out and in this way an indication of operation is given.

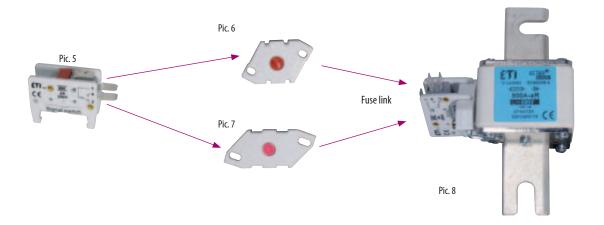
The indicator on pic.1 is a visual indication of fuse operating. When only indication is not enough, we offering possibility to add a microswitch NVSS on the upper cover for remote signalling of fuse operating (Pic.2).

Another type of signalling of fuse operating is indicator, called "middle". It is located in the center of the ceramic body in front of the fuse link. After fuse operation, the particular plastic striker is pushed out from the ceramic body (Pic.3).





For remote signaling we offering microswitch MK (Pic.4 and Pic.5) mounted on additional adapters AMK (Pic.6 and Pic.7)



The purpose of adapters AMK1 and AMK2 are microswitch type MK setting up on the fuse link body of sizes for 690V and 1000V.



ACCESSORIES

Microswitch NVS 5

Technical data:	Application:
Rated current: ~5A Rated voltage: ~125V — ~250 V	Microswitch NVS-5 is mounted on fuse-links type M.



In (A)	Туре	Code No.	Packaging (pcs)	Weight (g)
5	NVS 5	004117001	10/340	11.5

Microswitch MK

Technical data:	Application:
Rated current: ~2A Rated voltage: ~250 V	Microswitch MK is mounted on fuse-links type S-M and G-M.



Microswitch MK	Adapter AMK1 for fuses ~690V	Adapter AMK2 for fuses ≈1000V
Pic.05	Pic.06	Pic.07

In (A)	Туре	Code No.	Packaging (pcs)	Weight (g)
2	MK	004349003	1/1	10g
_	AMK1	004349001	1/1	15g
-	AMK2	004349002	1/1	23g

Microswitch MK + adapter AMK1 are mounted to the fuse type S-M and G-M/ 690V.

Microswitch MK + adapter AMK2 are mounted to the fuse S-M and G-M/ 1000V.

remember

Today many different types of equipment are already fitted with Variable speed drives. In today's industry avoiding down-time can be the same as creating income.

ACCESSORIES

Fuse base US

Technical data:			Application:	
Rated voltage: 1000V, 1400V	US00 Rated current: 400A, 1000V	US13 Rated current: 630A, 1400V* *900V when fuse links with 80mm hole centres applied	US13/1250A Rated current: 1250A, 1400V* *900V when fuse links with 80mm hole centres applied	Fuse bases are designed for mounting fuse-links Ultra Quick type S.

Туре	Code No.	Packaging (pcs)	Weight (g)
US00-1/80	004349005	5/5	185g
US13-1/80-110	004349006	2/2	950g
US13-1/80-110/1250A	004122043	2/2	1100g

Note: Fuse base PK, STV, VLC, PCF, D0, D Catalogue "Building and Industry"

